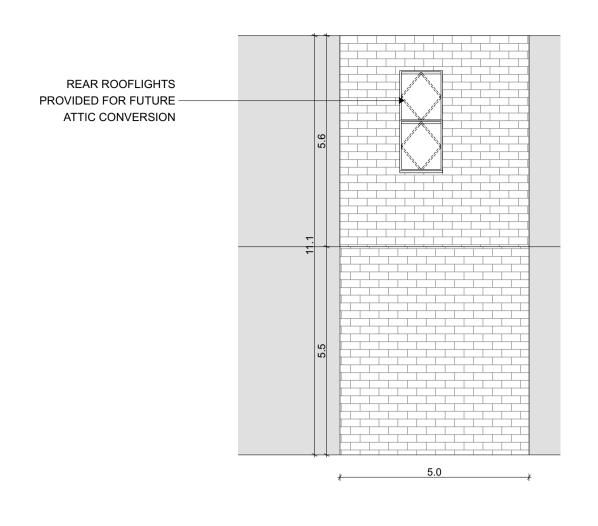
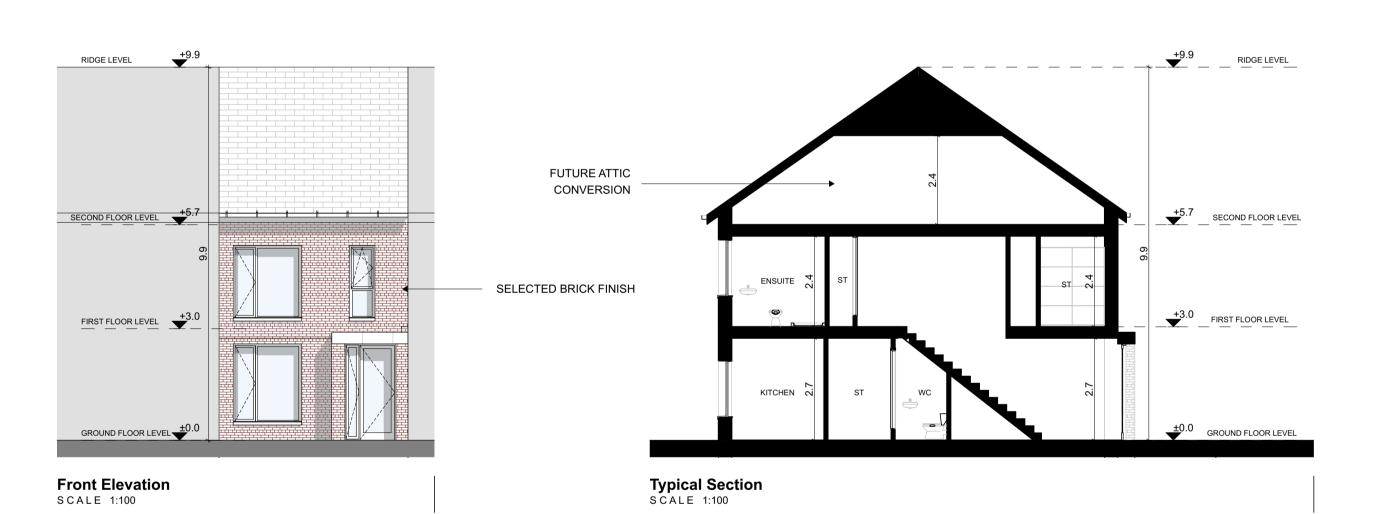


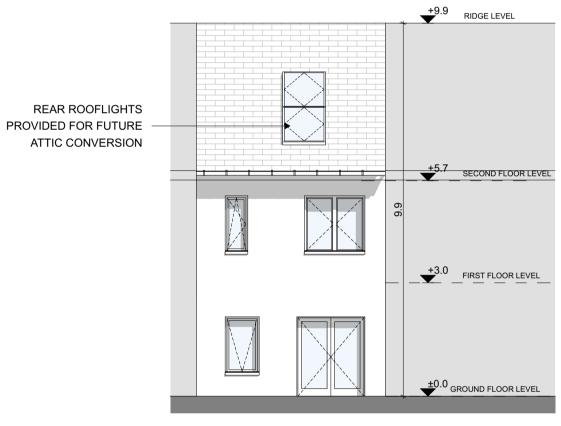
GFA: 45.9 m²

First Floor Plan SCALE 1:100



Roof Plan SCALE 1:100





Rear Elevation
SCALE 1:100

House Type - D - Gross Internal Area			
Area Type	Proposed Area	DoHPCLG Area Min.	
Ground Floor	46.5 m ²		
First Floor	45.9 m ²		
Grand Total	92.4 m ²	80.0 m ²	

House Type - D - Space Provision & Room Sizes			
Area Type	Proposed Area	DoHPCLG Area Min.	
Aggregate Bedroom Area	26.2 m ²	25 m ²	
Aggregate Living Area	38.4 m ²	30 m ²	
Main Living Area	20.0 m ²	13.0 m ²	

House Type - D - Storage Provision			
Area Type	Proposed Area	DoHPCLG Area Min.	
Storage	4.5 m ²	4.0 m ²	

Refer to Site Plan for:	- Finished floor levels to survey datum - Orientation	
	 Handing of type for each unit 	

FOR ORIENTATION AND HANDING
PLEASE REFER TO SITE PLAN

Notes

Do not scale from this drawing.

Use figured dimensions only.

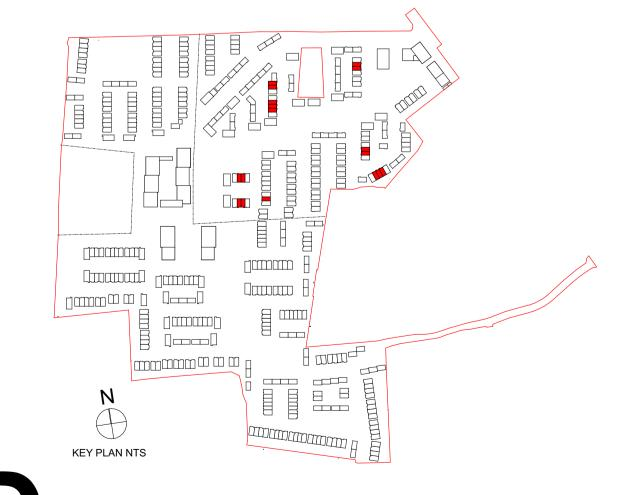
All errors and omissions to be reported to the Architect.

This drawing is to be read in conjunction with relevant consultant's drawings. All dimensions are in millimetres and all levels are in meters to match Datums unless otherwise noted.

This drawing is for planning purposes only and not for construction.

This drawing or design may not be reproduced without permission.

NOTES ON FINISHES:	
ROOF:	TO BE FINISHED IN SLATE OR CONCRETE ROOF TILES IN SELECTED COLOUR OR SIMILAR APPROVED
DORMER:	DORMER WINDOWS TO BE FINISHED IN METAL ZINC CLADDING IN SELECTED COLOUR OR SIMILAR APPROVED
WALLS:	SELECTED CLAY BRICKWORK WHERE INDICATED OTHERWISE SELECTED SELF-COLOURED RENDER
JOINERY:	ALL WINDOWS AND DOORS, FRAMES AND LEAFS TO BE ALUMINIUM POWDER COATED TO APPROVED COLOUR OR UPVC OR PAINTED TIMBER TO APPROVED COLOUR. OBSCURE GLAZING WHERE INDICATED TO SENSITIVE WINDOWS
RAINWATER GOODS:	GUTTERS, DOWNPIPES AND FIXINGS TO BE uPVC OR ALUMINIUM POWDER COATED TO SELECTED COLOUR TO MATCH ROOF SLATES.



(2 BED MID UNIT) TGFA: 92.4 m²

RIAI	Planning Application	DAVEY + SMITI
DAVEY+SMITH ARCHITECTS I	13 SEAPOINT BUILDING, 44/45 CLONTARF ROAD, CLONTARF, DUBLIN 3 PH: 01 24476	38 I EMAIL: info@davey-smith.com I WEB: www.davey-smith.com

 Layout ID:
 D2101 - UT06
 Scale:
 1:100

 Project:
 Ashbourne SHD
 Series:
 Planning Date:
 31/08/2022

 Drawing Name:
 Type D - Proposed Floor Plans, Elevations and Section
 Status:
 Planning